

WLV Outdoor LED Drivers

VEV15024MVHB-WP-22

Constant Voltage



Descriptions:

The WLV series of outdoor LED drivers offer the perfect power to fixtures in any severe environment. Accurate constant current design keep the performance with high efficiency. Metal housing provides best heatsinking to guarrantee the long life operation.

Features & Benefits:

- Universal Voltage (120-240V)
- Outdoor IP65
- Constant Voltage
- Integrates with Adaptive Lighting Control Systems
 Compatible with LED modules
- UL, cUL, UL8750 Class 2
- FCC Part 15 Class A
- Operating Temperature: -22°F to 122°F
- Storage Temperature: -40°F to 131°F

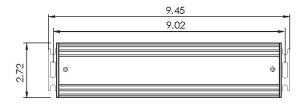
Specifications:


Ordering Code	Max Output Power	Max Output Voltage	Output Current (mA)	Input Voltage	Power Factor	Min Starting Temp (C)	Dimming	System Efficacy	IP Rating
VEV15024MVHB-WP-22	150	24 (22.8-25.2)	6250	120-277	>0.90	-40	None	86	IP67





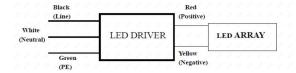
Dimensions:





Ordering Code	Ordering Code Length (in)		Height (in)	Mounting (in)	Input Black Lead (in)	Input White Lead (in)	Output Red Lead (in)	Output Yellow Lead (in)	
VEV15024MVHB-WP-22	9.449999999999999	2.72	1.52		6	6	6	6	

Wiring Diagram:



Specification data is based on tests performed in a controlled environment and represents relative performance. Actual performance can vary depending on operating conditions. Application and performance data subject to change without notice. All specifications are nominal unless noted otherwise.

